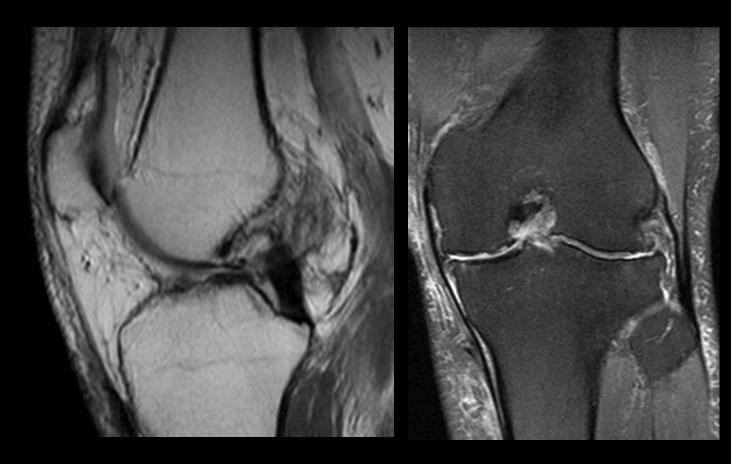
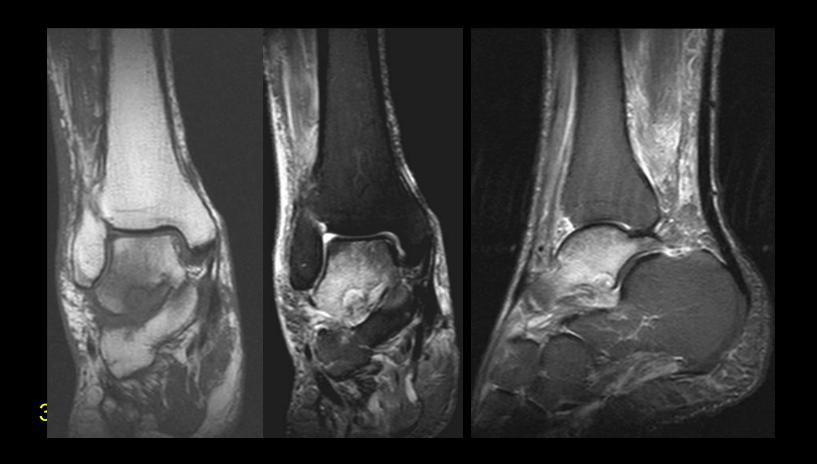
June 8, 2006

66 year old woman with chronic ACL tear. Conjoined tendon seen on coronal images.



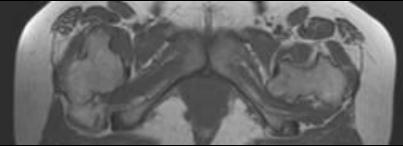
79 year old man with hyperuricemia and gout like symptoms. Initial ankle aspiration (1/13) was negative for crystal. Suspect crystal deposition disease from MR.

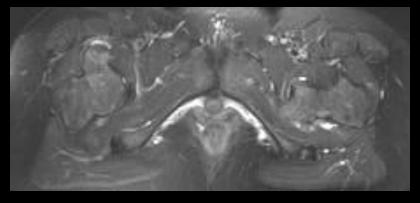


43 year old woman with hip pain

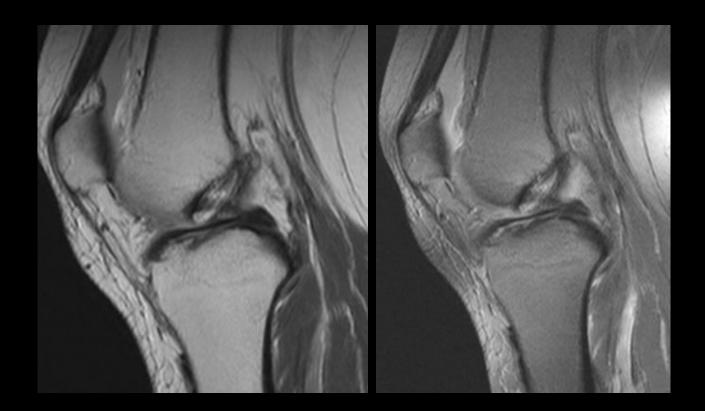








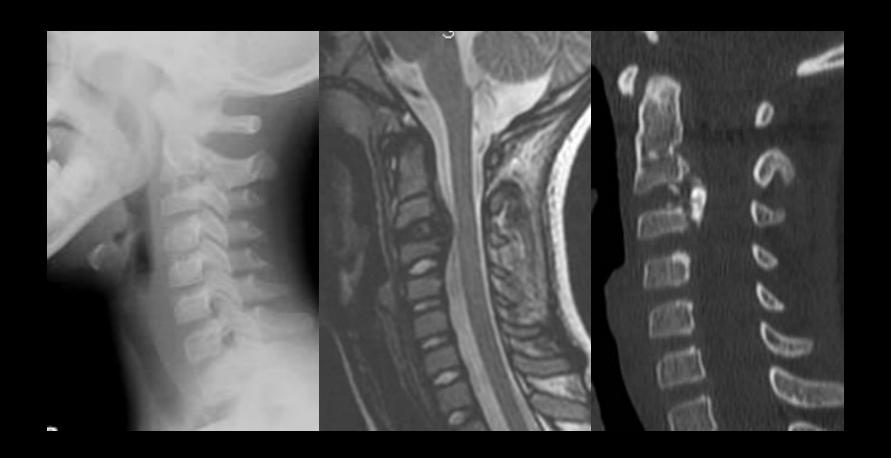
63 year old woman with knee pain. Nice example of prominent oblique menisco-meniscal ligament



71 year old woman with golf ball sized mass in the upper arm. When compressed, pain and tingling radiates down her arm.



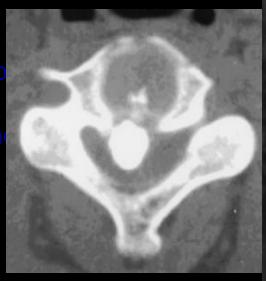
# 8 yo girl fell 2 ft from bed, knee hit chin, and neck snapped back!



#### **Another Example**

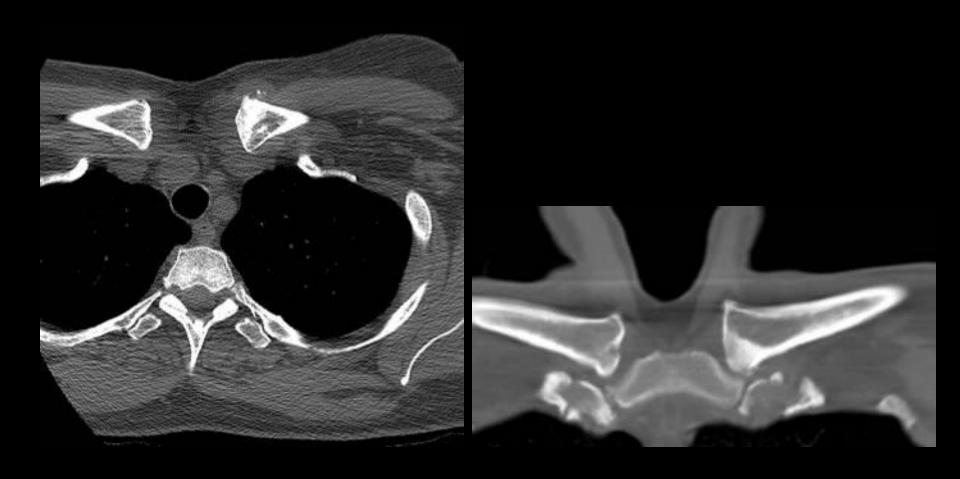
A five-year-old boy with neck pain, torticollis, and arm pain. There had been numbness radiating down the forearm into the thumb index, and long fingers.

Computed tomography and MRI revealed a calcified disc herniated into the spinal canal with canal compromise of 60%





History: 52 year old female who noticed a non-painful lump over medial aspect of the left sternoclavicular joint.



60 y/o female with severe knee pain considering unicondylar versus total joint replacement. Pain is predominantly medial.



HADD and MCL Bursitis

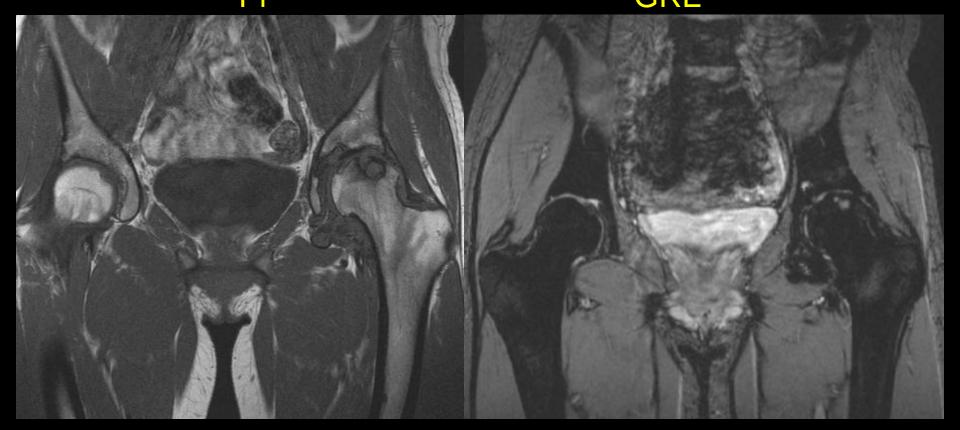
57 year old man with wrist pain



SLAC vs CPPD

Young Alaskan pt with monoarticular arthropathy

T1 GRE ?PVNS



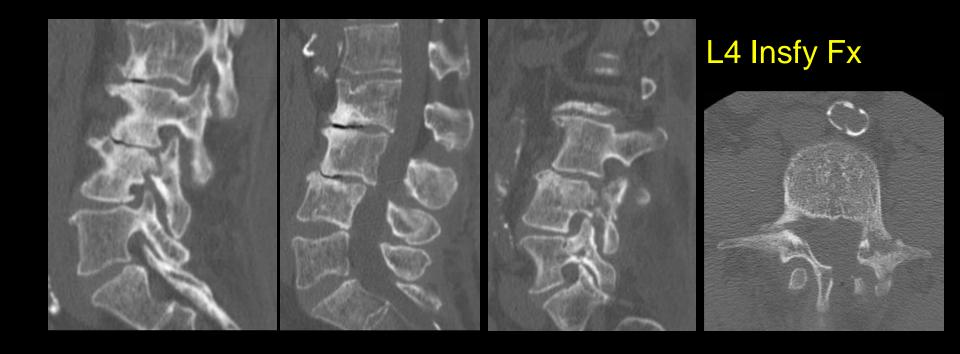
### 51 y/o with back pain





Clasp knife

75 y/o pt being worked up for possible spinal infection mild elevation of CRP and Sed Rate. No other history available re trauma, etc.



#### 60 years old with cervicalgia





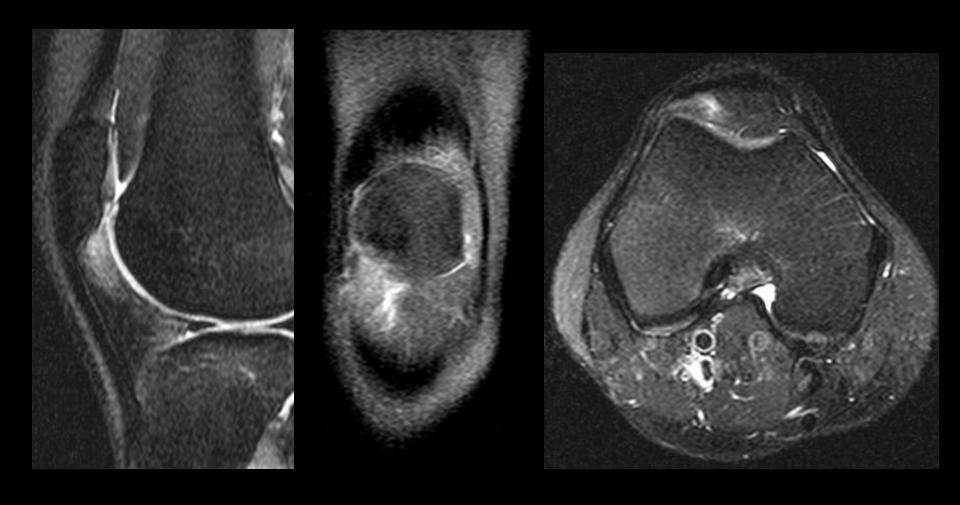
OPLL

## Wrestler with benign lesions seen on plain film

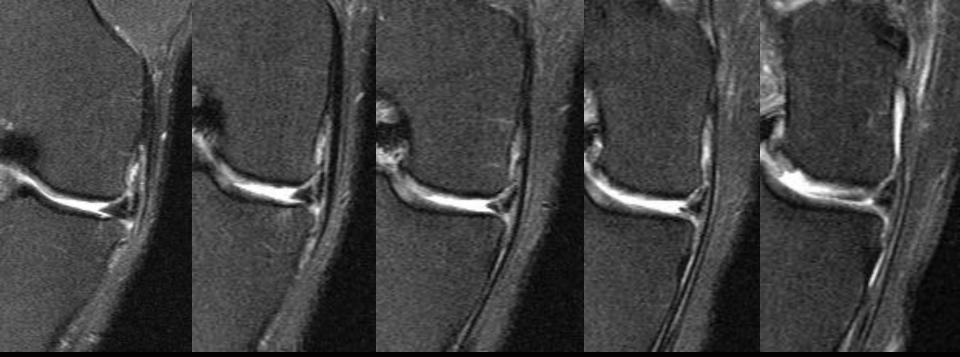


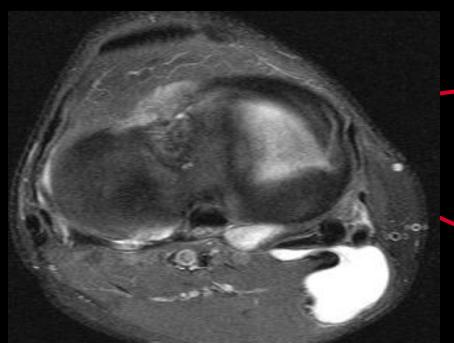
CASE

26 year old female with lateral knee aching with trouble squatting and catching symptoms



43 year old male with right medial knee pain, recurrent effusions and popliteal cyst. History of partial medial meniscectomy 1.5 years ago

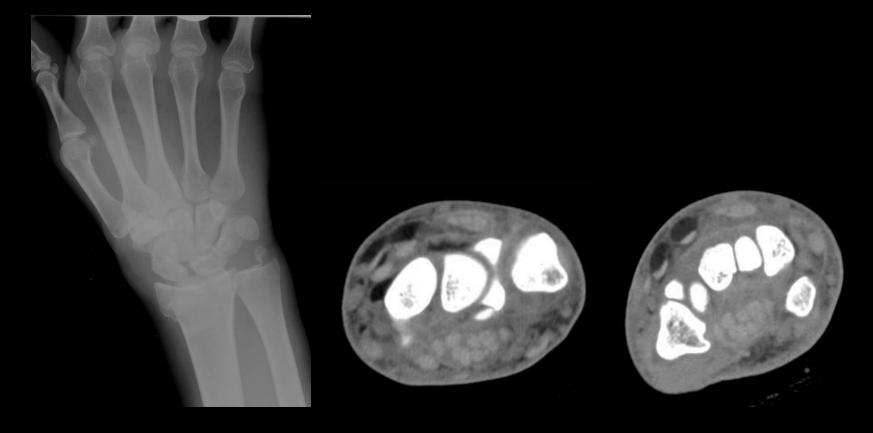




Re-tear

19 year old female status post fall off motorcycle.

Distal radial intra-articular fracture with
lipohemarthrosis in radiocarpal joint and
extension to extensor tendon sheaths



Plain film in pt with RA and CPPD arthropathy.?? Ventral synovial cyst



### 82 y/o pt with hx of CREST syndrome. Eval arthropathy



